





Warme windows

Built around a belief that beauty doesn't have to compromise performance, WarmCore aluminium windows were created out of a desire to combine the desirability and durability of aluminium with unparalleled insulation. The unique, full width thermal core is key to why WarmCore windows are 25% more thermally efficient than traditional aluminium systems.

BUILT WITH A REVOLUTIONARY THERMAL CORE AT ITS HEART

Strong and secure, WarmCore windows come with multi-point locking, internal beading and are backed by a 10 year product guarantee - helping keep you and your home safe. Available as casement or tilt and turn windows, and with a flush sash option that brings the outer frame perfectly level with the opening part of the window - WarmCore windows are the perfect warm, secure and beautiful addition for your home.

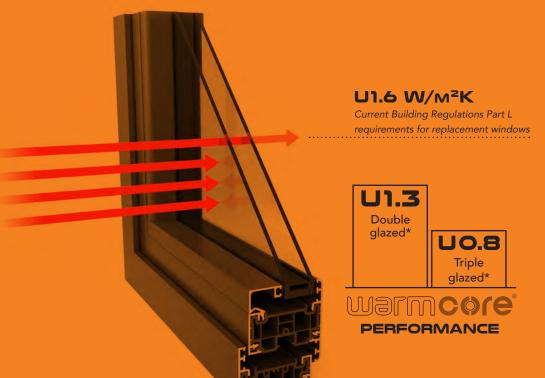
2 WarmCore Warm Aluminium

BEAUTIFUL, STRONG AND SECURE WINDOWS THAT ARE 25% MORE THERMALLY EFFICIENT THAN THE COMPETITION

WARMCORE, THE WARMER CHOICE THAT SAVES YOU MONEY

The traditional weakness of aluminium windows has been the aluminium itself. While a beautifully strong and hard-wearing material, aluminium is a good conductor of energy. Meaning that the warmth from your home finds an easy path outside, leaving you colder and with higher heating bills. Most aluminium systems try to overcome this inherent weakness by replacing a section of aluminium with a small thermal break of less conductive material to lessen this heat loss.

WarmCore took a different approach, from inception this revolutionary window and door system was designed to be as thermally efficient as possible. Built around a full width thermal core - maximising the use of lower conductivity material - WarmCore is 25%* more efficient at keeping heat in your home than traditional aluminium solutions. Yet it doesn't compromise strength as the outer faces of the profile are high grade aluminium, positioned to add the greatest structural rigidity.



U-VALUES EXPLAINED


A U-Value is basically a measure of heat loss through a structural element. It is calculated on the rate at which heat transfers through 1 square metre of a structure and is stated in W/m²K. U-Values are used by the construction industry to compare the thermal performance of different materials and products.

* Data correct at time of publication, and dependent on window style. Based on competitor aluminium 70mm systems with the same glass specification.

WARMER BY DESIGN

WarmCore has been designed from the ground up to offer market-leading thermal performance, and comfortably meets the requirements of Building Regulations across the whole of the UK. Traditional aluminium windows can force you to choose aluminium aesthetics and finish over thermal performance. WarmCore gives you both, with its innovative full width thermal core.

This unique composite construction creates the most thermally efficient window in its class. This design philosophy has produced a window system that has exceptional thermal performance, helping keep fuel bills lower and heat in your home, while retaining the sleek and architectural look of aluminium.




CUTTING EDGE PERFORMANCE WITH ARCHITECTURAL APPEAL

FRESH, CLEAN DESIGN

Whether you are tucked up inside watching TV with your WarmCore windows protecting you from the elements, or have your windows flung wide open on a hot Summer's day you can be assured your high performance aluminium windows will look pristine.

With clean, modern lines, WarmCore creates windows with a refined and understated beauty. Perfectly suited to modern architecture as well as replacement projects, from large fixed pane 'picture windows' to windows with multiple openers, WarmCore has it covered.

Attention has even been paid to how the window sashes look when open, with the black full-width thermal core creating a neat and thought-through appearance.



BEAUTIFUL AESTHETICS






8 WarmCore Warm Aluminium

TILT AND TURN

For the ultimate in versatility the WarmCore system is available as a tilt and turn window.

Ideal for use in upstairs locations, tilt and turn windows can be tilted inwards for ventilation - helping keep your home aired and fresh, alternatively they can be swung inwards for cleaning, or for when the day is too glorious to be locked out.

Using the latest multi-point locking, and custom-designed hinges, tilt and turn windows are as safe and secure as the rest of the WarmCore range.



VERSATILITY BUILT-IN

FLUSH SASH - CLEAN AND CONTEMPORARY STYLING

WarmCore casement windows are available in a 'flush sash' option for the ultimate in clean, modern aesthetics. Using a stepped outerframe, the sash - the opening part of the window - sits on the same plane as the rest of the window, creating a pure, cutting-edge look to this high performance window system. In addition where two flush sashes meet, WarmCore uses a feature mullion - which echoes the flush sash feature, creating a precise bead line in-between the two windows.





COLOUR OPTIONS

Available, as standard in a choice of 2 powder coated colours with other colours available to order, WarmCore also allows you to pick a different colour for each side of your window.

Want a colour outside with white inside to leave you free to change your interior in the future?

– with WarmCore that's no problem.



STYLE OPTIONS

A choice of 2 external sash and outer frame designs enable you to personalise WarmCore windows to suit the style of your home.

Pencil round styling helps to give a softer aesthetic, while Square styling creates a precise contemporary look.







TRIPLE GLAZING - FOR ULTIMATE THERMAL PERFORMANCE

Robustly designed to take the weight of triple glazed units as standard, choose this option for the ultimate thermal performance - at least 75% better than standard double glazed aluminium windows.

Opting for 44mm triple glazing rather than standard 28mm double glazing reduces the whole window U-Value rating from 1.3 to 0.8. Triple glazing is ideal for WarmCore windows installed in exposed locations.

+75%

better thermal performance than standard double glazed aluminium windows.



THERMAL PERFORMANCE UPGRADE

10 YEAR GUARANTEE AS STANDARD

From the design of the unique thermal core to the 70-80 micron powder coat finish on the aluminium (marine grade is 60 microns thick), WarmCore windows have been designed to stand the test of time.

All fixings used are chosen to resist corrosion - and multi-point locks and purpose designed hinges have been precision engineered to perform consistently every single time, year on year.

In keeping with this attention to quality,
WarmCore windows carry a 10 year
guarantee - covering material, profile integrity
and surface finish. So you can feel confident
in your decision to add WarmCore windows
to your home.

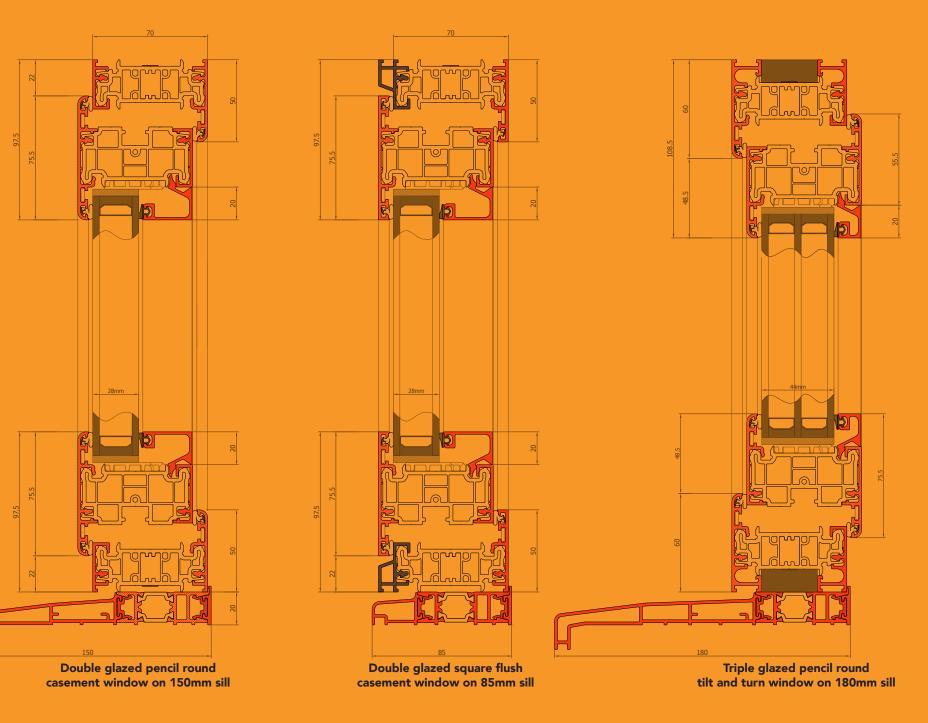
*Full T&C's available separately.



WEATHER PERFORMANCE

Q-Lon polyurethane foam seals ensure exceptional weather performance, keeping draughts and wind driven rain outside, and you and your family warm and snug. Rubber gasketed beads provide a secondary weather seal, helping WarmCore to comfortably exceed the requirements of BS6375-1: the classification for weather tightness on windows and doors.

CROSS SECTIONS SHOWING DIFFERENT WARMCORE CONFIGURATIONS





FOLDING SLIDING, SINGLE & FRENCH DOORS COMPLETE THE RANGE

The WarmCore system is also available as wide-span folding sliding doors, as well as single or French doors, ideal for keeping a consistent look with WarmCore aluminium windows. Built to the same exacting standards as the windows, this range brings all the benefits of Warm Aluminium to the doors in your home. Folding sliding doors are available in inward or outward opening configurations up to 6m wide, with as many as 7 opening sashes gliding along custom designed tracks.

WARMCORE DOORS COMPLETE THE RANGE



